
ALEXYS[™] ELECTROCHEMISTRY AND LIQUID CHROMATOGRAPHY PRODUCTS & PARTS CATALOGUE



Antec® Proven Performance!

OMPANY PROFILE

For over 20 years Antec has been the world's leading supplier of analyzers using High Performance Liquid Chromatography (HPLC) with Electrochemical Detection (ECD). With the introduction of the ROXY[™] line of products for on-line Electrochemistry (EC)/MS, Antec is bringing electrochemistry back to the attention of the chemist, assuring success with EC/MS applications and the mimicking of nature's Redox reaction.

Antec is headquartered just outside Amsterdam, in Zoeterwoude, The Netherlands. Antec offers its products and services through a worldwide distributor network. Antec's subsidiary in Palm Bay, Florida provides products and services directly to the North American market.

In the early years, Antec's product offering was primarily comprised of electrochemical detectors. That changed with the release of the ALEXYS[™] analyzers, a fully featured HPLC/ECD product line, and the introduction of the ROXY[™] product line for electrochemistry upfront MS.

For Antec, focus on application support and product quality has always been our highest priority. We have strong collaborations with our customers developing dedicated and customized application solutions.

Sharing knowledge of the systems and application methods, including on-site training, has become a valuable service in supporting our customers. Antec's commitment to providing 'guaranteed applications' means that upon installation Antec invests time and efforts to have customers' applications fluidly running ensuring a head start without losing time over details.

Index

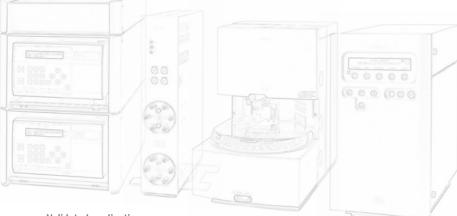
INDEX

ALEXYS[™] Analyzers products & parts catalogue

Company profile	2
Index	3
ALEXYS [™] Analyzers	4
Configuring ALEXYS [™] Analyzers	4-5
ALEXYS [™] Analyzers ready to prove performance	6-7
ALEXYS [™] Analyzers with fluidly running applications	8-11
ALEXYS [™] Analyzers line-up	12-13
Detectors	14
Detectors	14-15
DECADE II	16-17
DECADE II SDC	18
Autosampler AS 100	18-19
Autosampler AS 110	20-21
Pumps	22
Pump LC 110	22-23
Organizers and racks	24
Organizer and racks	24-25
Flow cells	26
VT-03 electrochemical flow cell	26-27
FLEXCELL™	28-29
Columns, kits and valves	30
Columns, kits and valves	30-31
Software	32
Clarity™	32-33
Dialogue software™	34-35
Documentation Application and technical notes Support	36
Distributors Worldwide representation	

Proven analyzers to guarantee your performance

ALEXYS[™] Analyzers



Validated application

0

0

All relevant HPLC and detection parameters such as mobile phase composition, working potential etc. have been established and optimized for you. The robustness, linearity and repeatability of the method has been determined for you by our experts at Antec. The data acquisition software contains pre-configured system files and acquisition parameters to run any validated application. Application notes are published on the internet. The system solution is ready for you to use straight out of the box.







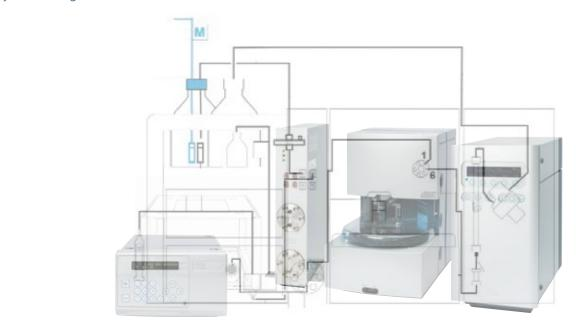
CONFIGURING ALEXYS™ ANALYZERS

Proven to guarantee performance



to meet the requirements for best sensitivity in HPLC with EC detection. Additional components such as switching valves or mixing devices are added if necessary.





m

0050

600

600

100

600

500

400

ANTEC

Due to its incredible sensitivity, EC detection has very high demands from an LC system.

To fully exploit LC-ECD, Antec Leyden has created a system that meets these demands.

> This dedicated system is comprised of the DECADE II, autosampler, pump and data acquisition software.

> > An organizer rack with a high-efficiency integrated degasser, up to 2 pulse dampeners and a mains power distributor for all devices are also part of the system.

> > > The ALEXYS[™] is easily upgradeable to allow micro-bore and capillary LC-ECD.

The fully featured data acquisition software contains all the tools for automated sampling, data acquisition, calibration, processing and reporting.

LLI

ALEXYS[™] ANALYZERS

Ready to prove performance

Integrated system solutions have been developed for the analysis of neurotransmitters such as noradrenaline, dopamine, serotonin and metabolites in microdialysates.

Typically, picomolar concentration detection limits have been obtained in only a few microliters of sample.

Parallel detection schemes using multiple flow cells have been developed for time, sample and experimental cost savings!

The ALEXYS™ can be used for routine analyses in clinical, food & beverage, environmental and pharmaceutical laboratories. WARNING / ATTENTION Deep reads and coverg offer portas at parties aroutoles, the portas of parties aroutoles, memory on mans all acat <


7



NEUROSCIENCE ALEXYS[™] ANALYZERS with fluidly running applications

NEUROTRANSMITTER ANALYSES IN MICRODIALYSATES & BRAIN TISSUE

For the analysis of noradrenaline, dopamine, serotonin and acid metabolites two assays are presented in the application note. One method for dopamine and serotonin (I), and another method for noradrenaline, dopamine and metabolites (II). The effect of modifier content, ion-pair reagent concentration, mobile phase pH, and electrode potential on the analysis of these substances are presented. Detection limits are typically in the range of 0.2fmol on column.



ON-LINE IN VIVO ANALYSES

Conventional sampling of once every 20 minutes is not sufficient to accurately describe fast neurochemical responses. To improve time resolution, a 14-port valve with 3 loops connected in series is used to directly collect the microdialysate. The content of these loops is then simultaneously injected on 3 HPLC flow paths that run the same analysis, and during analysis the following three samples are collected. A DECADE II[™] Triple Cell Control (TCC) detector acquires all signals.



ALEXYS Monoamines Analyzer™

- ALL MONOAMINES & METABOLITES
- ONE INJECTION, TWO CHROMATOGRAMS, FULLY FLEXIBLE
- SMALL SAMPLES $< 5 \mu L$

ALEXYS GABA and Glutamate Analyzer™

- AUTOMATED PRE-COLUMN DERIVATIZATION
- ONE INJECTION, TWO CHROMATOGRAMS, COLUMN SWITCHING
- SMALL SAMPLES $< 5 \ \mu L$

ALEXYS Acetylcholine Analyzer™

- ENZYME COATED ELECTRODE
- SUPERIOR REPRODUCIBILITY AND SENSITIVITY
- SMALL SAMPLES $< 5 \ \mu L$

ALEXYS OMD High Throughput Analyzer™

- HIGH THROUGHPUT
- 3 RATS, 3 X 6 PORT VALVE
- EFFICIENT MULTIPLE ANALYSES ON ONE SYSTEM

ALEXYS OMD Time Resolution Analyzer™

- 1 RAT, 14 PORT VALVE, 3 LOOPS
- INCREASED SAMPLING FREQUENCY
- 3 μ L LOOPS = 3 MIN SAMPLES

ALEXYS OMD Monoamines Analyzer™

- ALL MONOAMINES & METABOLITES
- 14 PORT VALVE, 2 LOOPS, NO SAMPLE LOSS
- IMMEDIATE RESULTS

PHARMACEUTIVAL & BIOTECH ALEXYS[™] ANALYZERS with fluidly running applications

The analyzers are dedicated and methods are validated to meet the specifications of the EP and/ or USP. Aminoglycosides such as Gentamicin, Tobramycin, Kanamycin, Spectinomycin and Lincomycin in cocktails can be analyzed.

ALEXYS Aminoglycosides Analyzer™

- AMINOGLYCOSIDES
- EP/USP METHODS
- BULK AND VETERINARY COCKTAILS





ALEXYS Azithromycin Analyzer™

- MACROLIDE ANTIBIOTICS
- USP METHOD
- APPLICABLE FOR CLARI-, ROXI-, AND ERYTHROMYCINE





The USP method for Azithromycin utilizes two flow cells in series. The first cell is used for screening, and the second for detection of the analytes. For this application, the ALEXYS Azithromycin Analyzer™ utilizes a FlexCell in series with a VT-03 cell for detection.




CLINICAL & DIAGNOSTICS ALEXYS[™] ANALYZERS with fluidly running applications



ALEXYS Catecholamines Analyzer™

- VALIDATED CONCEPT
- ROBUST, DEDICATED FOR ROUTINE ANALYSIS
- TUMOR AND CARDIOVASCULAR MARKERS





ALEXYS Iodide Analyzer™

- IODIDE IN URINE
- DIAGNOSIS OF THYROID DYSFUNCTION
- EXCELLENT SENSITIVITY AND PEAK SHAPE WITH MAGIC DIAMOND



With the introduction of conductive diamond an interesting new electrode material became available in electrochemistry. Diamond has several advantages over conventional electrode materials such as a wide potential window in aqueous solutions, excellent chemical inertness and stability. For this application a sensitive and reliable LC-ECD method is available for the analysis of iodide based on DC amperometry using the Magic Diamond[™] (MD) electrode.



Proven analyzers to guarantee your performance


FOOD & BEVERAGE ALEXYS[™] ANALYZERS with fluidly running applications



The ALEXYS Carbohydrate Analyzer™ gradient system is suitable for the more demanding analysis of complex carbohydrate mixtures such as oligosaccharides. With this high-pressure gradient analyzer based on pulsed amperometric detection, "fingerprints" of oligosaccharides and other complex carbohydrate mixtures can be recorded. This can serve as a tool for estimating chain length distribution.

ALEXYS Carbohydrate Analyzer™

- QC OF FOOD PRODUCTS
- FOOD RESEARCH, PHYTOCHEMICALS
- DETECT CONTAMINANTS AND POLLUTANTS IN BEVERAGES



ENVIRONMENTAL ALEXYS[™] ANALYZERS with fluidly running applications

ALEXYS Phenol Analyzer™

- WATER AND SOIL SAMPLES
- KETONES IN BIODIESEL EXHAUST
- USED BY CRO LABS FOR ROUTINE ANALYSIS



Chlorophenols and nitrophenols are used for industrial and agricultural reasons, thus posing a threat to contaminating river and drinking water. The MAC (maximum admissible concentration) in the EEC countries for phenols in drinking water is 0.5 µg/l. In the 70's the US Environmental Protection Agency (EPA) made a list of the eleven most important phenol contaminants as priority pollutants.



Proven analyzers to guarantee your performance



ALEXYS[™] ANALYZERS LINE-UP

27 major configurations on display

Order no.	Standard configurations		
180.0035A	ALEXYS Cool		
180.0036A	ALEXYS Basic		
180.0037A	ALEXYS Cool, Micro		
	Neuroscience		
	OFF-LINE ANALYZERS FOR MICRODIALYSATES AND BRAIN TISSUE		
180.0088A	ALEXYS Monoamines Analyzer		
180.0070A	ALEXYS GABA and Glutamate Analyzer		
180.0067A	ALEXYS Acetylcholine Analyzer		
180.0068A	ALEXYS Disulfides Analyzer		
	ON-LINE ANALYZERS FOR MICRODIALYSATES		
180.0082A	ALEXYS OMD High Throughput		
180.0083A	ALEXYS OMD Time Resolution		
180.0081A	ALEXYS OMD Monoamines Analyzer		
	MODULAR ALEXYS CONFIGURATIONS		
180.0091A	ALEXYS Flex SCC		
180.0092A	ALEXYS Flex DCC		
	Pharmaceutical & Biotech		
180.0050A	ALEXYS Aminoglycosides Analyzer		
180.0058A	ALEXYS Kanamycin/Amikacin Analyzer		
180.0056A	ALEXYS Gentamicin Analyzer		
180.0059A	ALEXYS Gentamicin Analyzer ALEXYS Spectinomycin/Lincomycin Analyzer		
180.0086A	ALEXYS Specifionycin Analyzer ALEXYS Azithromycin Analyzer, USP		
180.0068A	ALEXYS Disulfides Analyzer		
100.0000.1			
	Clinical & Diagnostics		
190.0035A	ALEXYS Clinical Analyzer		
180.0068A	ALEXYS Disulfides Analyzer		
180.0095A	ALEXYS lodide Analyzer		
180.0078A	ALEXYS Vitamins Analyzer		
	Food & Beverage		
180.0090A	ALEXYS Bisphenol A Analyzer		
180.0094A	ALEXYS Polyphenols Analyzer		
180.0054A	ALEXYS Carbohydrates Analyzer		
180.0095A	ALEXYS lodide Analyzer		
	Environmental		

Proven analyzers to guarantee your performance



Analytes	Documentation
Basic systems extendable with kits	
Basic systems extendable with kits	
Basic systems extendable with kits	
Monoamines & metabolites	213_017, 221_004
Gaba/Glutamate	213_019, 221_009
Choline/Acetylcholine	213_022
Glutathione/Disulfides	211_004
Monoamines & metabolites	221_011, 221_012
Monoamines & metabolites	221 011, 221 012
Monoamines & metabolites	221_011, 221_012
Neurotransmitters, add kit to this configuration	All neurotranmitters applications
Neurotransmitters, add kit to this configuration	All neurotranmitters applications
Neomycin/Framycetin/Tobramycin/Spectinomycin	217 010, 217 014, 217 018, 221 005
Amikacin and Kanamycin	217 015
 Gentamicin	217 013
Spectinomycin and Lincomycin	217 019
Azithromycin	217 011, 217 017
Glutathione and Disulfides	211_004
Catecholamines	214 001, 214 002
Serotonin	214 003, 214 004
Metanephrines	214 005
VMA, HVA, 5-HIAA	214 006
Homocysteine	211 003, 221 003
lodide	212_003
Vitamins	218_005, 218_001
Bisphenol A (from polycarbonate bottles)	216 005
 Catechin, Flavonoids and other Polyphenols	216 006, 221 019
 Carbohydrates	220 002, 221 007
lodide	212 004, 221 022
Phenols in water	216 001, 216 002
	2.0_00./ 210_002

Detectors



28° 28	
Co line and	
i (4

Part no.	Description	
171.0035	DECADE II w/o flow cell, single cell control	
171.0038	DECADE II w/o flow cell, dual cell control	
171.0039	DECADE II w/o flow cell, triple cell control	
171.0040	DECADE II w/o flow cell, quadruple cell control	
171.0035 MD	DECADE II w/o flow cell, single cell control	
171.0038 MD	DECADE II w/o flow cell, dual cell control	

Specifications DECAD		
General specifications	Power	100-240 VAC, 50/60 Hz, 260 VA max., auto-sensing
	Operating modes	DC, PAD and Scan
	Potential range	Between +2.00 and -2.00 V in 10 mV increments
	Potential range "MD"	Between +2.50 and -2.50 V , activation tool MD
	Output	Between +1 and -1 V or between +10 and -10 V (20 bit D/A converter)
	Offset	Between +50% and -50% of max. output voltage, 5% steps
	Event marker	Pulse of 10% of max. output
	Auto zero	Triggered by keyboard, rear panel TTL, or RS232C control
	RS232C	Instrument control, data acquisition at 1, 2, 5 and 10 Hz
	Injector sensor	Starts system clock at injection
	Oven	Height 37 cm, from 7°C above ambient to 45°C, accuracy 0.5°C, stability 0.1°C; accommodates column and flow cell(s)
	Diagnostics	LCD screen, keyboard and noise (internal dummy cell)
	Service mode	System settings and calibration parameters
	Configuration	Menu for system customization and optimization
	Firmware	Upgradeable via PC (RS232), flash technology
	Environmental	Operating temperature: 4 – 40°C, RH 20 to 80%, non-condensing
DC mode	Ranges	10 pA – 200 μA in 1, 2, 5 steps
	Filter (cut off)	Advanced Digital Filter, 0.5 - 0.001 Hz, 1, 2, 5 steps
	Noise	Better than 2 pA with a dummy cell (load of 300 MOhm and 0.5 μF), filter off, Ec $+800mV$ and temperature of 30°C.
PULSE mode	Range	10 nA - 200 µA in 1, 2, 5 steps
FOLSE Mode	Filter (cut off)	Advanced Digital Filter, 0.5 - 0.001 Hz, 1, 2, 5 steps
	Pulse times	t1: 100 - 2000 ms; t2: 0 - 2000 ms; t3: 0 - 2000 ms
	ruise tilles	in 10 ms steps
	Sample times	20, 40, 60, 80 and 100 ms
SCAN mode	Range	10 nA - 200 µA in 1, 2, 5 steps
	Scan rate	1 - 50 mV/s in 1, 2, 5 steps
	Cycle	half, full or continuous
AUTO mode	temperature. Time-based	ulse mode (4 files), cycle time, number of cycles and oven d control of 50 time points as to range, filter, output contacts ero, board ID, offset, valve position (if present) and cell potentia
Rear panel I/O connections	Mains, Output, 2 Conne	ctors 15 pins (A, B), manual valve (C), RS232C connector
Physical specifications	Dimensions	44 (D) x 22 (W) x 44 (H) cm = 17.3" (D) x 8.7" (W) x 17.3 (H)
	10/-:	14. Club (22. lbs) without flow call and calver

14.6 kg (32 lbs) without flow cell and column

Weight

Proven analyzers to guarantee your performance

DECADE II

Digital electrochemical amperometric detector

- ACCURATE
- VERSATILE
- SENSITIVE



Accurate

Both chromatography and EC detector responses are strongly affected by temperature fluctuations. It is a prerequisite for trace analysis to have a shielded and thermostatted environment for both the flow cell and column (fig 1).

Versatile

The DECADE II can control up to 4 flow cells. The column/ flowcell combination can be used in parallel, but also serial arrangements are possible. To facilitate flow cells with Magic Diamond[™] electrodes the DECADE II has an activation pulse button. In addition, the DECADE II is equipped with DC, Pulse and Scan mode.

Sensitive

The DECADE II demonstrates superiority in EC detection and sets a new standard in design and performance. For electrochemical detection applications, sensitivity is crucial. The DECADE II with a newly developed Advanced Digital Filtering (ADF), is breaking new records in detection limits.



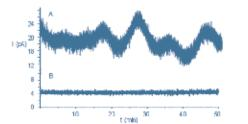


Fig. 1. Baseline without temperature control (A) and baseline of DECADE II with temperature control (B).

Detectors



Part no.	Description	
174.0035	DECADE II SDC w/o flow cell	

Specifications DECADE II SDC

General specifications	Power	100-240 VAC, 50/60 Hz, 260 VA max., auto-sensing
	Operating mode	DC
	Potential range	Between +2.00 and - 2.00 V in 10 mV increments
	Output	Between +1 and -1 V or between +10 and -10 V (20 bit D/A converter)
	Offset	Between +50% and - 50% of max. output voltage, 5% steps
	Event marker	Pulse of 10% of max. output
	Auto zero	Triggered by rear panel TTL or RS232C control
	RS232C	Instrument control, data acquisition at 1, 2, 5 and 10 Hz
	Oven	Height 37 cm, from 7°C above ambient to 45°C, accuracy 0.5°C, stability 0.1°C; accommodates column and flow cell(s)
	Environmental	Operating temperature: 4 – 40°C, RH 20 to 80%, non-condensing
	DC mode ranges	10 pA - 200 µA in 1, 2, 5 steps
	Filter (ADF)	Advanced Digital Filter, 0.5 - 0.001 Hz, 1, 2, 5 steps
	Noise	Better than 2 pA with dummy cell in 1 nA/V range, filter off, Ec + 800mV and temperature of 30°C.
	Auto mode	DC mode (5 files), cycle time, number of cycles and oven tem- perature. Time-based control of 50 time points as to range, filter, output contacts (2 TTL, 2 relays), auto zero, board ID, offset, valve position (if present) and cell potential.
	Environmental	Operating temperature: 4 – 40°C, RH 20 to 80%, non-condensing
Physical specifications	Dimensions	44 (D) x 22 (W) x 44 (H) cm = 17.3" (D) x 8.7" (W) x 17.3" (H)
	Weight	14 kg (32 lbs) without flow cell and column

Proven analyzers to guarantee your performance Proven Performance

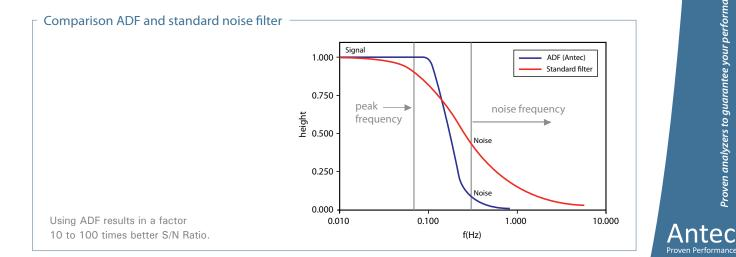
DECADE II SDC

Plain performance

- SDC: SINGLE CELL CONTROL, DC MODE ONLY
- ADF: ADVANCED DIGITAL FILTER FOR NOISE SUPPRESSION
- CONTROLLED BY (FREE) PC SOFTWARE

The DECADE II SDC has the same performance as the famous DECADE II. It has an integrated oven with Faraday cage and is equipped with the superior ADF. The DECADE II SDC can control one flow cell and runs in DC mode only. Without the presence of front panel control, the unit is operated by PC control using our data acquisition software or a free version of Dialogue[™] software. The DECADE II SDC is compatible with all Antec flow cells. An electrically actuated injector or a manual valve is optional.

Integrated oven with Faraday cage



Proven analyzers to guarantee your performance

17

Autosamplers





Part no.	Description	
181.0037	Autosampler AS 100, cool, micro, 6-PV	
181.0038	Autosampler AS 100, cool, micro, 10-PV	

Specifications Autosampler AS 100

General specifications	Power	115 or 230 VAC \pm 10%, 50/60 Hz, 250 VA max
	Operating conditions	10 - 35°C, 20 - 80% RH, non-condensing
	Sample capacity	160, 96, 72 or 32 vials (20, 12, 9 or 4 per segment)
	Vial dimensions	7, 12, 15, or 22 mm vial diameter min/max height: 32/46 m (including cap) micro vial inserts for micro dialysis
	Dispenser	Syringe: 100, 250 (standard), 500, 1000 µL, or 10 mL
	Wetted parts	SS316, PTFE, TEFZEL, VESPEL, glass, PEEK, silica
	Loop volume	5 µL - 1 mL (1, 2, 5 steps), 100 µL standard
	Injection	Pre-puncturing septa/caps with air needle, dual needle design vial & height detection by vial sensor
Analytical performance	Fool loop	RSD < 0.3% (all specs for capped and sealed vials)
	Partial loop fill	RSD < 0.5%, injection volumes > 5 μ L, with headspace pressure on the vial and 30 μ L pre-flush with air segment
	μL Pick-up	RSD $<$ 1.0%, injection volumes $>$ 5 $\mu L,$ with headspace pressure on the vial
	Carry-over	< 0.01% with programmable needle wash
Injection programming	Methods	Full loop, partial loop and µL pick-up, user defined programmir
	Volumes	1 µL - 1 mL (method dependent)
	Injections	Vial, volume, repetitions: freely programmable in data acquisition software
	Wash	Programmable needle wash
Connections	Outputs	Marker TTL and contact closures: inject, vial, labelled vial, stop I/O; programmable: 4 TTL, 4 relays contacts no/nc, 2 relays contacts no/nc, 4 TTL time based; alarm
	Inputs	Next injection, next vial, freeze, stop, 4 TTL
	PC control	RS232C, full control with data acquistion software
Options	Sample cooling	4 - 40°C; accuracy: ± 2°C capacity: ambient - 20°C (measured on cooling tray)
	Micro option	Optimized for small injection volumes > 1 μ L; with 5.3 μ L needle, 20 μ L loop and 100 μ L syringe volume, μ -bore value
Physical specifications	Dimensions	540 (D) x 280 (W) x 440 (H) mm
· · · · · · · · · · · · · · · · · · ·		21.3" (D) x 11.0" (W) x 17.3" (H)

Proven analyzers to guarantee your performance

Autosamplers

AUTOSAMPLER AS 100

Fast, accurate & reproducible

- AUTOMATED DERIVATIZATION, DILUTION, pH ADJUSTMENTS
- \bullet INJECTION VOLUME < 10 μL WITHOUT SAMPLE LOSS
- SAMPLE PICK-UP DOWN TO 1µL
- COOLED SAMPLE TRAY



Flexible vial choice

The AS 100 has impressive records in injection precision and sample handling. It can be equipped with sample tray cooling to protect labile samples against degradation, which can be crucial in various LC-ECD applications. Highest injection performance is provided in the flushed and partial loop fill mode. If no sample loss can be accepted, e.g. in case of µ-dialysate sampling, the custom injection mode can be used.

The coaxial design of the sample needle inside a prepuncture needle allows for penetration through various septa without damaging the sample needle. The AS 100 features mixing routines enabling aspiration and dispensing of any volume from any vial into any destination vial. Pre-column derivatization, dilution and pH adjustment can also be automated. Programmable wash steps decrease carry-over to an absolute minimum.

Programming is straight forward and intuitive via the data acquisition software.

Customized injection program to minimize sample loss

Autosamplers



Part no.	Description		
191.0035	Autosampler AS 110, standard, cool, 6-PV		
191.0036	Autosampler AS 110, standard, 6-PV	Autosampler AS 110, standard, 6-PV	
191.0037	Autosampler AS 110, cool, micro, 6-PV		
191.0038	Autosampler AS 110, cool, micro, 10-PV		
191.0039	Autosampler AS 110, micro, 6-PV		

Specifications Autosampler AS 110

General specifications	Power	95 - 240 Volt AC ± 10%; 50 - 60 Hz; 200VA
	Operating conditions	10 - 40°C , 20-80% RH
	Sample capacity	Well Plates: 2x 96-well high/low and 384-well low formats, according to SBS standards. Vials: 2 trays of 48 (1.5 mL) or 12 vials (10 mL)
	Vial dimensions	Max. plate/vial height: 47 mm (incl. septa or cap-mat)
	Dispenser	Syringe: 500 µL (standard) or 2.5 mL (prep. option)
	Wetted parts	SS316, PTFE, TEFZEL, VESPEL, Glass, Teflon. Optional: PEEK
	Loop volume	$1~\mu L$ – $5~mL$ (1,2,5 steps) and 10 mL (prep. option)
	Sampling technology	$PASA^{\mathtt{M}}$, pressure-assisted sample aspiration no sample syringe contact, fixed concentric air/sample needle pair. Injection cycle time < 20 s, depending on settings
Analytical performance	Fool loop	RSD < 0.3 % (all specs for capped and sealed vials)
	Partial loop fill	RSD < 0.5 %, injection volumes = 10 µL
	μL Pick-up	RSD < 1.0 %, injection volumes = 10 µL
	Carry-over	< 0.05 % with programmable needle wash
Injection programming	Methods	Full loop, partial loop fill and μ L pick-up, user defined programmin
	Volumes	1 μ L – 5000 μ L (with 1 μ L incr.), depending on system settings
	Wash	Programmable, between injections or vials
Connections	Outputs	1 programmable relay output, programmable as inject marker (default), aux, alarm
	Inputs	2 programmable TTL inputs, next injection , freeze, stop
	PC control	RS232C, control via acquisition software
Options	Sample cooling	Built-in Peltier cooling, non-condensing, range: 4°C to ambient - 3°C
	Bio-compatible	Inert sample needle (Silco steel) and bio-compatible valve (PEEK
	Prep. kit	2.5 mL syringe, prep valve, 10 mL sample loop, LSV needle and sample tray for 10 mL vials
Dhusiaal an asifination	Dimensione	200 ///// EZE /D) 200 //// mm /////// cooling anti-mi
Physical specifications	Dimensions	300 (W) x 575 (D) x 360 (H) mm (with cooling option)
	Weight	19 kg (42 lbs), 21 kg (46 lbs) with cooling
	Max. weight on top	65 kg (143 lbs)

Proven analyzers to guarantee your performance Proven Performance

s

AUTOSAMPLER AS 110

Fast, accurate & reproducible

- UNIQUE NEEDLE CONCEPT
- SAMPLE PICK-UP DOWN TO 1µL
- COOLED SAMPLE TRAY
- WELL PLATES OR VIALS

The AS 110 is a new generation autosampler. It is a fast, robust and easy to use autosampler without compromising accuracy and reproducibility. The AS 110 includes indispensable features for the highest injection performance. It has a dual needle with positive headspace pressure, extensive wash routines for minimal carry over and 3 injection modes including µL pick-up mode for zero sample loss.


The AS 110 can handle sample volumes down to 1 μ L accurately and reproducibly. The sample tray offers temperature control down to 4°C. The fast needle movements result in unsurpassed speeds of less than 30s for a full cycle. These features make the AS 110 a perfect fit for high throughput routine analysis.

The AS110 cool, micro, 10 PV is equipped with an unique stainless steel needle with a total dead volume of 2.4 μ l and a micro bore flow path. This allows you to program small sample injections without peak broadening and loss of sample.



Perfect fit for high throughput, routine analysis & small samples

Pumps



Part no.	Description	
193.0035	Pump LC 110	

Specifications HPLC Pump LC110

General specifications	Delivery system	Dual-piston pump with main and auxiliary piston in a serial configuration, automatic piston flush.					
	Power	Auto-sensing, 90 - 260V, 47 - 63 Hz, 70 VA					
	Operating conditions	10 - 40°C, 20 - 80% RH, non-condensing					
	Flow rate	0.001 - 9.999 mL/min, 0 - 40 MPa					
	Flow rate accuracy	< 1.5 % at 2 - 20% FS					
	Ripple	Residual pressure pulsation $< 3\%$ (water, 12 MPa)					
	Displacement volume	Primary piston 21.4 µL secondary piston 9.7 µL					
	Pressure protection	Pmin: 0 (off) - 40 MPa, switch-off in 30 s. Pmax: 0.1 - 40 MPa, switch-off time < 1 s					
	Operating modes	Isocratic, gradient (high pressure, up to 4 eluents)					
	Instrument control	Numerical keypad & LCD, RS232C full digital control, REMOTE connector (stop, flow, pressure, error)					
	GLP features	Report of number of pump cycles, working time, delivered volume and service information					
Physical specifications	Dimensions	412 (D) x 226 (W) x 135 (H) mm 16.2 (D) x 8.9 (W) x 5.3 (H) inch					
	Weight	5.3 kg (11.7 lbs)					

Proven analyzers to guarantee your performance Antec Proven Performance

Pumps

PUMP LC 110

Superior performance LC pump for ECD

- OPTIMIZED FOR ECD APPLICATIONS
- ULTRA LOW PULSATION
- HIGH ACCURACY AT LOW µL FLOW RATES
- AUTOMATED PISTON WASH



The LC 110 pump is designed for lowest pulsation in combination with electrochemical detection. Consequently under optimized conditions no noise is detectable from the piston stroke.

The LC 110 pump features a dual piston design and an automated piston wash to remove traces of salt and other contaminants from the backside of the pistons, increasing the lifetime of the pump seals. The pump head can deliver flow rates in the low μ L/min range up to 10 mL/min.

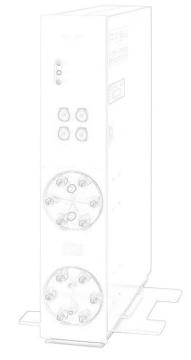
The LC 110 pump head is available with stainless steel, titanium or ceramic inlays. These various pump head inlay materials meet the requirements of just about every application. High pressure gradient as well as flow rate programming is supported. The control software supports the programming of a quaternary high pressure gradient system.

Dual piston design with active pulsation dampening





Organizers and racks





Bottle rack



Tool rack



Part no.	Description
184.0040	Organizer OR 110
184.0035	Organizer rack OR 100

Specifications Organizer OR 110

General specifications	Power	100 - 240 VAC, 50/60 Hz, 20 VA degasser only
	Operating conditions	10 - 35°C, 20 - 80% RH, non-condensing
	Power outlets	8 outlets: 100 VAC (max 800 VA total) – 240 VAC (max 1900 VA total), max 300 VAC per outlet Degasser 2 channels, volume 480 μL/channel, capacity < 2 ppm 02 at 1 mL/min, max flow rate 10 mL/min LED for power, start-up and vacuum level wetted materials: PEEK, PTFE, Teflon AF
	Pulse damper	Membrane type, dead volume 0.9 mL at max pressure 41.4 MPa (6,000 PSI wetted materials: 316 SS and FEP
Physical specifications	Dimensions	35 (D) x 9 (W) x 44 (H) cm
	Weight	10.3 kg (22.7 lbs) with 1 pulse damper

Specifications Bottle	rack BR 110					
Physical specifications	Dimensions	46 (D) x 30 (W) x 17 (H) cm				
	Weight	6 kg (13 lbs)				

24



ORGANIZER AND RACKS

Degasser, pulse damper and stackable, compact

- MAINS POWER DISTRIBUTOR FOR ALEXYS™
- DUAL CHANNEL DEGASSER
- INTEGRATED PULSE DAMPER
- STACKABLE
- LEAKAGE DRAIN



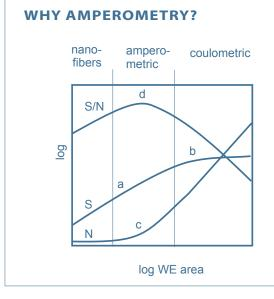
The compact Organizer OR 110 includes an extremely efficient degasser and pulse damper. It can be upgraded with a second pulse damper. The power supply for all ALEXYS[™] components comes from the OR 110 avoiding grounding loops.

Two independent vacuum channels

- Dead volume 480 µl per channel
- Continuous vacuum degassing by means of a variable RPM vacuum pump
- Teflon AF

The PR 110 (pump rack), SR 110 (solvent rack) and TR 110 (tool rack), just to organize your system.

An extremely efficient degasser – stackable racks Flow cells



Why amperometry?

amperometry

- about 5 10 % conversion
- low noise
- best S/N ratio

coulometry

- highest signal
- highest noise
- poor S/N ratio

Figure from D. M. Morgan and S. G. Weber Anal. Chem., 56, 1984, p. 2560

Glassy Carbon working electrode VT-03 flow cell, 3 mm GC WE, sb REF VT-03 flow cell, 3 mm GC WE, ISAAC
VT-03 flow cell, 3 mm GC WE, sb REF
, , ,
VT-03 flow cell, 3 mm GC WE, ISAAC
, , ,
VT-03 flow cell, 3 mm GC WE, HyREF
VT-03 flow cell, 2 mm GC WE, sb REF
VT-03 flow cell, 2 mm GC WE, ISAAC
VT-03 flow cell, 2 mm GC WE, HyREF
$\mu\text{-}VT\text{-}03$ flow cell, 0.7 mm GC WE, sb REF
µ-VT-03 flow cell, 0.7 mm GC WE, ISAAC
µ-VT-03 flow cell, 0.7 mm GC WE, HyREF
Metal working electrode
VT-03 flow cell, 3 mm Pt WE, sb REF
VT-03 flow cell, 3 mm Pt WE, ISAAC
VT-03 flow cell, 3 mm Pt WE, HyREF
VT-03 flow cell, 3 mm Au WE, sb REF
VT-03 flow cell, 3 mm Au WE, ISAAC
VT-03 flow cell, 3 mm Au WE, HyREF
VT-03 flow cell, 2 mm Ag WE, sb REF
VT-03 flow cell, 2 mm Ag WE, ISAAC
VT-03 flow cell, 2 mm Ag WE, HyREF
VT-03 flow cell, 3 mm Cu WE, sb REF
VT-03 flow cell, 3 mm Cu WE, ISAAC
VT-03 flow cell, 3 mm Cu WE, HyREF

ISAAC reference electrode

In Situ Ag/AgCl reference electrode for VT-03 electrochemical flow cell

- Ultimate robustness
- No trapping of air bubbles
- Easy 'plug and play' installation

Reference electrode selection

- Standard: ISAAC
- Traditional or restrictions: 'good old' salt-bridge Ag/AgCI
- Extreme conditions: Hy-REF

Flow cells

VT-03 ELECTROCHEMICAL FLOW CELL

Highest sensitivity electrochemical wall-jet flow cell

- QUICK STABILIZATION
- LONG LIFETIME (5 YEAR WARRANTY)
- DOWN TO 5 nL WORKING VOLUME
- EASY MAINTENANCE



After extensive testing, it was determined that the confined wall-jet configuration gave excellent results. In addition, we found that the qualilty of the material used and the finishing process of the working electrode greatly affected the performance of the EC detector. While competitor flow cells deteriorate during use, the performance of the VT-03 flow cell increases with use. The VT-03 requires unusually short stabilization times: trace analysis within half an hour after start up can be expected. We have so much confidence in our VT-03 flow cell that we warrant the glassy carbon flow cell for a period of 5 years.

The VT-03 is available with working electrode materials such as glassy carbon, platinum, gold, silver and copper. A selection of working electrodes of 3, 2 and 0.7 mm diameter together with salt bridge, ISAAC and HyREF reference electrodes ensures compatibility with any type of HPLC analysis. *Wall-jet configuration* for excellent results – short stabilization times

Flow cells

 Note
 Frequencies

 Opencies
 Frequencies

 Opencies
 Opencies

 Op

Part no.	Description
102.4305M	FLEXCELL MD HyREF
102.4305	FLEXCELL GC HyREF
102.4320	FLEXCELL Pt HyREF
102.4325	FLEXCELL Au HyREF
102.4330	FLEXCELL Ag HyREF
102.4105	FLEXCELL GC sb
102.4120	FLEXCELL Pt sb
102.4125	FLEXCELL Au sb
102.4130	FLEXCELL Ag sb
102.4205	FLEXCELL GC ISAAC
102.4220	FLEXCELL Pt ISAAC
102.4225	FLEXCELL Au ISAAC
102.4230	FLEXCELL Ag ISAAC

HyREF reference electrode

Maintenance-free reference electrode, easy 'plug and play' installation

- pH resistant (1 14)
- Compatible with 100% modifier
- Inert

Reference electrode selection

- Standard: ISAAC
- Traditional or restrictions: 'good old' salt-bridge Ag/AgCI
- Extreme conditions: Hy-REF

Part no.	Description
102.5007	FLEXCELL WE disc GC (glassy carbon)
102.5022	FLEXCELL WE disc Pt (platinum)
102.5027	FLEXCELL WE disc Au (gold)
102.5032	FLEXCELL WE disc Ag (silver)
102.5037	FLEXCELL WE disc Cu (copper)
102.5050	FLEXCELL WE disc MD (magic diamon

FLEXCELL

The most versatile flow cell for LC-ECD

- EXCHANGEABLE WORKING ELECTRODE
- WORKING ELECTRODES: GC, Pt, Au, Ag, Cu, MD
- LOW COST OF OWNERSHIP

The name FLEXCELL is chosen since it emphasizes the versatility and serviceability of this thin-layer flow cell in the Antec program. With its unrivaled design working electrodes can be serviced or replaced in a few minutes. The low cost of ownership is attributed to the replacement of only the working electrode disc. The same holds for switching electrode material for different applications using the same flow cell. This makes the FLEXCELL suitable for all sorts of electrochemical analyses like the usual biogenic amines (glassy carbon), but also carbohydrates (gold or copper), peroxides (platinum), halides (silver), sulfides (Magic Diamond) etc.

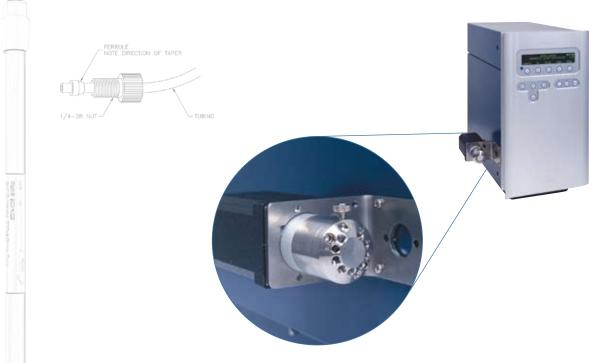
Applications

The FLEXCELL properties can be fully exploited in applications using metal working electrodes. A typical example is the pulsed amperometric detection of carbohydrates, where consumption of the gold working electrode occurs. Renewal of the gold electrode is done in a few minutes when the erosion has become unacceptable. The total cell volume is less than 1 μ L, which makes the FLEXCELL suitable as an electrochemical reactor in-line with other detectors such as a second EC flow cell.

Flexibility replaceable working and reference electrodes

29





Valves

F

250.0012	Valco manual injector	250.0017C	Repl. valve for Valco electr inj, 6-port
250.0013	Valco manual injector, micro	250.0022	Valco electrical injector, 4-port, micro
250.0014	OMD valve option Valco, 14-port	250.0025	Valco electrical injector, 10-port
250.0017	Valco electrical injector, 6-port	250.0026	OMD valve option Valco, 6-port
250.0017A	Seal for Valco electr injector, 6-port	250.0030	DECADE II valve mounting panel kit
250.0017B	Stator for Valco electr injector, 6-port		

Columns

250.1050	HPLC column for OQ	250.1114	ALF-115 column, 150x1.0mm, 3µm C18
250.1068	ALA-510 column, 100x4.6mm, 5µm C18	250.1116	ALF-205 column, 50x2.1mm, 3µm C18
250.1070	ALA-525 column, 250x4.6mm, 5µm C18	250.1118	ALF-210 column, 100x2.1mm, 3µm C18
250.1071	ALA-105 column, 50x1mm, 3µm C18	250.1120	ALF-215 column, 150x2.1mm, 3µm C18
250.1072	ALA-115 column, 150x1mm, 3µm C18	250.1122	ALF-515 column, 150x4.6mm, 3µm C18
250.1080	ALC-525 column, 250x4.6mm, 7µm	250.1125	ALF-315 column, 150x3.0mm, 3µm C18
250.1082	ALC guard column starter kit	250.1126	ALG-515 column, 150x4.6mm, 3µm
250.1084	ALC guard column repl. cartr. 5/pk	250.1128	ALG guard column inserts, 3pk
250.1094	ALB-215 column, 150x2.1mm, 3µm C18	250.1130	ALG guard column holder
250.1095	ALB-205 column, 50x2.1mm, 3µm C18	250.1132	ALH precolumn cartridges 5x1mm, 5pk
250.1096	ALB-115 column, 150x1.0mm, 3µm C18	250.1134	ALH precolumn holder 5mm
250.1097	ALB-105 column, 50x1.0mm, 3µm C18	250.1500	Column guard holder 4.0-4.6mm
250.1100	ALD-510 column, 100x4.6mm, 7µm AEX	250.1502	Column guard holder 2.1-3.0mm
250.1101	ALD guard column starter kit	250.1504	Column guard holder 1.0mm
250.1102	ALD-515 column, 150x4.6mm, 7µm AEX	250.1516	ALF 3µm drop-in cartridge 10x4.0mm,4pcs
250.1104	ALE-315 column, 150x3.0mm, 3µm C18	250.1518	ALF 3µm drop-in cartridge 10x2.1mm,4pcs
250.1105	ALE-310 column, 100x3.0mm, 3µm C18	250.1520	ALF 3µm drop-in cartridge 10x1.0mm,4pcs
250.1110	ALF-105 column, 50x1.0mm, 3µm C18	250.1522	ALA 5µm drop-in cartridge 10x4.6mm,4pc
250.1112	ALF-110 column, 100x1.0mm, 3µm C18		

Kits, columns and valves

COLUMNS, KITS AND VALVES

Accessories for trouble free analysis

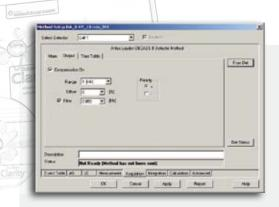
- STANDARDIZATION
- EASY & FAST INSTALLATION
- REDUCTION OF THE TOTAL INSTALLATION TIME
- OPTIMAL PERFORMANCE

For most applications the choice of column, chemicals and other accessories for sample pre-treatment are crucial for trouble free analysis. Antec's system solutions include all necessary parts and chemicals to make your analysis work.

To obtain superior performance relevant system details are optimized. For example, connecting tubing is prefabricated, sharply cut, and optimized in diameter and length to avoid dead volume. All Antec columns are flushed extensively removing all electrochemically active contaminants, and are shipped ready for EC analysis.

- Schematic drawing LC connections





Device control

An extensive list of devices can be controlled by Clarity, operational parameters are stored in method files and chromatograms. It makes methods easily interchangeable between systems.

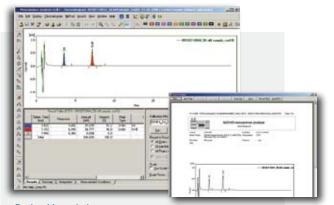
13	3		for.	10.16	90.	10-11-02	101	1. U.S.	8.1	NAMES OF STREET	1197			
	-	No.	14	-	freeder .	ing.	-	-	hà			1	- April	
23		13/23	10.7			-	-	*	1	by inclusive of the local		Accession and star of the	-	2
		43409	- E -	100	-			1		Summitteened by	LARSE .	NAMES OF A DESCRIPTION OF A DESCRIPTIONO		
		A DAY STREET	- E -	-3.2	-			×		Antonio Anton, ba	, networ	Nonserve autom, mr.	- C	
		100,000,000	- E -	- 512		- 10		×		ALCONOMIC MARKED IN		Management and the first	- E -	
		100000	- 5-1	- 2.2		- 22		2		States and a second second	-	Second States and States	- E -	
		counci-	- 51	- 22		- 22	- 0	-		Includes shall be	1000	Annual of the local division of the	- 14	
-		COLUMN TO A	-5-1	- 24		- 21		2-		inclusion when the	-	Bernard and and	- 24	
		A Real Property lies	- 5-1	125				2		inclusion had be	and the local division of the local division	Records and the		
64		a ber making	- E -	1.10				20		Sector ballet by	and the local division of	Received and on the	-	

Sample queue

The Sequence table is a user friendly interface to compose a queue for automated injections. The status of each row is indicated by the colored symbols. Copy, paste, fill down, auto increment and time/date fields for file title are available.

Part no.	Description
195.0035	Clarity single instr. incl LC, AS mod.
195.0037	Clarity single instr. incl LC mod.
195.0C50	Clarity Single Instrument SW (1tb)
195.0C55	Clarity Single Instrument Add-on
195.0C59	Clarity Evaluation off line version

Hardware requirements			
The minimal PC hardware requirements for the installation of the ROXY [™] system in combination with the Clarity [™] data software are listed in the table below:			
Operating system	Windows XP/2000/Vista/7 The Windows operating system should be updated with the latest Service Packs (SP).		
Processor	> 1 GHz		
RAM	> 512 MB		
Monitor Resolution	1024x768, 64K		
Hard disc	NTFS, >10GB free HD space		
USB	2 free USB ports (USB 2.0)		
PCI	2 free full-size 32-bit PCI 2.0 slots		
Drives	DVD or CD-ROM		

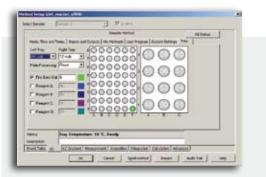


Peak table and chromatogram

Users can easily edit acquired chromatograms visually in the graph or through the integration table. The Result tables (Results, Summary, Column Performance, etc.) can be customized to display the data you want to see. The Summary tab displays data from overlaid chromatograms in one summary table.

Report options

A fully featured report editor allows reporting data on customized templates.



Tray menu

The AS 110 can be used with a large variety of well plates and vials. Up to 4 specific reagent positions can be defined.

Software requirements

Beside the minimum hardware requirements we strongly recommend to have the following software installed:

Software	Use		
Adobe PDF reader	Reading electronic versions of the user manuals		
Internet explorer 7.0 or other browser + internet connection	Accessing the DataApex and Antec support websites, for updates of software, manuals, troubleshooting or other info.		
MS Office (Excel®)	Statistical data analysis		
WinZIP or other archiver	Extracting Clarity™ pre-configured system files		



CLARITY[™]

Clarity software for system control and data acquisition

- INTUITIVE
- MODULAR SOFTWARE PACKAGE
- UP TO 4 INDEPENDENT TIMEBASES
- MULTIPLE INSTRUMENT CONTROL
- GLP, 21 CFR PART 11 COMPLIANCE



Clarity from DataApex is an advanced modular software package for data acquisition, data processing and instrument control. Up to four independent LC systems each with up to 12 detectors can be simultaneously connected. Optional 'Control modules' provide integrated control of selected instruments, 'Extensions' provide specialized functionality for PDA or GPC analysis. Its wide range of data acquisition interfaces (A/D converters, LAN, USB, and RS232) allows connection to virtually any chromatograph.



The Instrument window is the control center of the whole

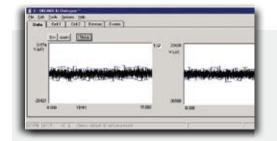
process of data acquisition and evaluation.

Instrument window

Data analysis

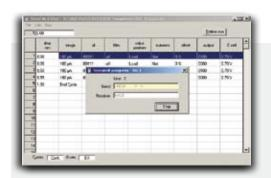
The Calibration window has two main screens, a global calibration table and dedicated tabs for each compound (on the screenshot). It includes a table with concentration levels matching the response with Amount and a calibration curve. Any point can be temporarily suspended in the graph it will be marked with a circle instead of a cross.





PQ noise measurement

DECADE II Performance Qualification is implemented in Dialogue[™] software. It is an automated performance qualification that results in a single page hardcopy PQ report. For PQ Noise measurement a dummy flow cell must be installed.



Editor for time files, and transmitting to DECADE II: Time file editor is a tool for writing and transmitting time files to the detector.



Integrated scripting tool for OQ

An OQ script is a series of commands to set parameters and read data from the detector. A script is executed by the script manager in DialogueTM software. All results are printed in the OQ document which also contains the noise and signal test data. For successful qualification a special OQ kit is available containing cables and tools for testing.

Edit user name.	password or authorisal	tion	
<u>U</u> ser Name:	John	-	Add/Update
Password	[_	Delete User
Retype:	[
Authorisation	Administrator	-	Close

Database for audit trial and user rights An audit trail is available, keeping track of all events initiated by registered users.

Part no.	Description
171.9005	Dialogue [™] software, PQ version
171.9002	Dialogue [™] software, OQ/PQ version
171.9007	Dialogue [™] software, free version

Software



DIALOGUE[™] SOFTWARE

Service and OQ/PQ tool for DECADE II

- OQ AND PQ MEASUREMENTS
- SCANNING VOLTAMMETRY
- SIMPLE DATA ACQUISITION
- NOISE MEASUREMENT

Dialogue[™] software for Windows is a multi-functional program to control the DECADE II electrochemical detector. Dialogue[™] software is a tool for:

- controlling all operational parameters of DECADE II
- creating and transmitting time files to DECADE II
- controlling DECADE II IO ports for external devices
- control of DECADE II SDC
- OQ and PQ measurements
- scanning voltammetry
- noise measurement

Dialogue[™] software is one software package containing functionality for all different versions. Depending on the license dongle PQ/OQ functionality will be unlocked.

There are no tools for further data analysis, therefore Dialogue[™] software can not be considered as a fully featured chromatography software package.

All relevant settings can be stored on PC and loaded for later use under identical conditions.



Proven analyzers to guarantee your performance



APPLICATION AND TECHNICAL NOTES

Proven performance



Trademarks

- ALEXYS[™], Dialogue[™], FLEXCELL[™] and VT03[™] are trademarks of Antec (Leyden) B.V.
- $\mathsf{Clarity}^{\scriptscriptstyle\mathsf{M}}$ is a trademark of Data Apex Company.
- $\mathsf{PASA}^{\scriptscriptstyle{\mathrm{M}}}$ is a registered trademark van Spark Holland
- Microsoft[®] is a registered trademark of Microsoft Inc.
- Excel[®] is a registered trademark of Microsoft Inc.
- Adobe® Acrobat® are registered trademarks of Adobe Systems Incorporated



SUPPORT

Invitation to Antec's support site

- 24/7 ACCESS TO ANTEC'S KNOWLEDGE BASE
- APPLICATION NOTES, MANUALS, TUTORIALS
- SOFTWARE UPDATES & FREE TRIALS

Customer satisfaction is and has always been our first priority. To support our customers we have created a support website which is now at your disposal. Our knowledgebase contains all the relevant tips and tricks from years of experience in LC-ECD. It offers a 24/7 support, always available when needed. <complex-block><complex-block><complex-block>

Register today at www.myantec.com go to support and have free access !

www.myantec.com

37



WORLDWIDE REPRESENTATION

ARGENTINA Analitica SA

Jorge Newbery 1840 of.3 Buenos Aires Phone: +54 (11) 4772 4922/4450 Fax: +54 (11) 4775 7549 E-mail: analitica@analiticasa.com.ar Site: www.analiticasa.com.ar

AUSTRALIA

Shimadzu Scientific Instruments Unit F 10-16 South Street Rydalmere NSW 2116 Phone: +61 (2) 96844200 Fax: +61 (2) 96844055 E-mail: info@shimadzu.com.au Site: www.shimadzu.com.au

AUSTRIA

BIOLAB GmbH Pelzgasse 7 A-1150 Wien Phone: +43 (1) 982 7575 Fax: +43 (1) 982 7589 Site: www.biolab.co.at E-mail: office@biolab.co.at

BANGLADESH

M/S RIFA Enterprise 51 North Goran Dhaka 1219 Banglades Phone: +(880) 7215939 Fax: +(880) 7215005 **Curro** Fax: +(880) 7215005 **Curro** Fax: +(880) 7215005 **Curro** Site: www.rifabd.com

BELGIUM, LUXEMBOURG

Antec Leyden B.V. Industrieweg 12 2382 NV Zoeterwoude Phone: +31 (71) 5813333 Fax: +31 (71) 5813334 E-mail: mailbox@myantec.com Site: www.myantec.com

BRAZIL

SINC Do Brasil Intrumentação Científica Ltda. Rua Coronel Melo de Oliveira 562, Vila Pompéia CEP 05011-040 - São Paulo - SP Phone: +55 (11) 3864 1411 Fax: +55 (11) 387 9749 E-mail: vendas@sinc.com.br Site: www.sinc.com.br

CANADA Antec (USA)

PO. Box 111418 Palm Bay, FL 32911 USA Toll free (888) 572 0012 Phone: (321) 473-4202 Fax: (321) 821-1938 E-mail: info.usa@myantec.com Site: www.myantec.com

CHINA

Beijing Quixave United Technology Ltd. Corp. Room 301 Huilongsen Building B No.14 Zong He Street Yi Zhuang Economic Develpment District Beijing 100176 Phone: + 86 (10) 5402 9811 Fax: + 86 (10) 5402 9820 E-mail: beijing@quixave.com.cn Site: http://huize.instrument.com.cn

COLOMBIA

CiCs Instruments S.A. (Crelab Instruments Colombo Sueca) Calle 147 No. 7B-64 Bogota - Colombia Phone: +57 (1) 615 23 63 Fax: +57 (1) 608 03 59 E-mail: carlota.gil@crelab.se

CZECH REPUBLIC

Science Instruments and Software s.r.o. Fetrovská 59 160 00 Praha 6 Phone: +420 (246) 037 483 Fax: +420 (246) 030 500 E-mail: info@sisw.cz Site: www.sisw.cz

DENMARK

Biolab A/S Sindalsvej 29 DK-8240 Risskov Phone: +45 (86) 212866 Fax: +45 (86) 212301 E-mail: sales@biolab.dk Site: www.biolab.dk

EGYPT

Arab Consulting Engineers-Osman A. Azzam & Co. Building No.5 Street No.77, Al Maadi Cairo 11728 Phone:+20 (2) 750 8724, +20 (2) 378 1577 Fax: +20 (2) 378 3845 E-mail: arabcons@internetegypt.com

FINLAND, ESTLAND

Ordior Oy Konalantie 47A 00390 Helsinki Phone: +358 (9) 530 8000 Fax: +358 (9) 530 80010 E-mail: teuvo.joki@ordior.fi Site: www.ordior.fi

FRANCE

Alpha M.O.S. 20 Av. Didier Daurat 31400 Toulouse Phone: +33 (5) 6247 6459 Fax: +33 (5) 6154 5615 E-mail: info@alpha-mos.com Site: www.alpha-mos.com

GERMANY

Axel Semrau GmbH & Co.KG Stephansbecke 42 45549 Sprockhövel Phone: +49 (2339) 12090 Fax: +49 (2339) 6030 E-mail: info@axelsemrau.de Site: www.axelsemrau.de

GREECE

Biosolutions Ltd249 Mesogion Ave.154 51 N. Psychiko, Athens Phone: +30 210 6753453 Fax: +30 210 6753454 E-mail: info@biosolutions.gr Web site: www.biosolutions.gr

HUNGARY, SERBIA & MONTENEGRO

ABL&E - JASCO Hungary Ltd. Fehérvári út 130 H-1116 Budapest Hungary Phone: +36 (1) 209 3538 Fax: +36 (1) 279 0472 E-mail: ablehun@ablelab.com Site: www.ablelab.com

INDIA

Spinco Biotech Pvt Ltd Post Box No. 6114 No.4 Vaidyaram Street T. Nagar, Chennai 600 017 India Phone : +91 (44) 2434 0174 Fax : +91 (44) 2434 0761 E-mail: chennai@spincotech.com Site: www.spincotech.com

INDONESIA

PT. Besha Analitika Komplek Ruko Pulogadung Trade Centre Blok 8B No. 59 Kawasan Industri Pulogadung Jl. Raya Bekasi KM 21 Jakarta Timur Phone: +62 (21) 4683 5883 Fax: +62 (21) 4683 2968 E-mail: maryanta@indosat.net.id

IRAN

Shimi Tajzieh Sina Engineering Co, Ltd. No. 19, Amaj St. 33rd Asadabadi St. Teheran 14346 I.R. Iran Phone: +98 (21) 88702730 Fax: +98 (21) 88722029 F-mail: info@shimisina.com

IRELAND

APEX Scientific Ltd. Unit F12, Maynooth Business Campus, Maynooth, Co Kildare Phone: +353 (1) 6854 686 Fax: +353 (1) 5054 665 E-mail: info@apexscientific.ie Site: www.apexscientific.ie

Site: www.shimisina.com

ISRAEL

Lab Experts P.O.B. 3383 Bat Yam 59134 Phone: +972 (3) 657 3785 Fax: +972 (3) 657 3785 E-mail: alexander@lab-experts.com Site: www.lab-experts.com

ITALY

Alfatech S.r.I. Via Scarsellini 97 16149 Genova Phone: +39 (010) 469 9369 FAX: +39 (010) 469 9377 E-mail: info@alfatechspa.com Site: www.alfatechspa.com

JAPAN

Sanwa Tsusho Co., Ltd. 13-2, Nishi-Gotanda 3-chrome Shinagawa-ku Tokyo 141-0031 Phone: +81 (3) 3492 6300 Fax: +81 (3) 3492 6311 E-mail: mailto@sanwatsusho.com Site: www.sanwatsusho.com

JORDAN

Hijaz Electronic & Scientific Supplies Est. P.O. Box 925133 Amman 11190 Jordan Phone: +962 (6) 5562195 Fax: +962 (6) 5562194 E-mail: hijaz@go.com.jo

KOREA

Young Lin Instrument Co. Ltd. 899-6 Hokye 2-dong, Dongan-gu, Anyang-si Kyounggi-do 431-836 Tel:+82 (31) 428 8700 Fax:+82 (31) 428 8787 E-mail: webmaster@younglin.com Site: www.younglin.com

MALAYSIA

Research Instruments Sdn. Bhd. Jalan SS25/2, Taman Bukit Emas, 47301 Petaling Jaya, Selangor Phone: (603) 7804 8600 Fax: (603) 7804 8599 E-mail: info@ri.com.my Site: www.ri.com.my

MEXICO

EVOELUTION SA de CV Miguel N. Lira 292 Col. Villa de Cortés 03530 Mexico, D.F Phone: +52 (55) 5579 0759 Fax; +52 (55) 5579 0742 E-mail: octavio_arrellin@evoelution.com Site: www.evoelution.com

MOROCCO

SCOMEDICA N°22 Résidence Abir Rue Mausolée Ouartier de Hôpitaux 20100 Casablanca Phone: +212 (22) 864578 / +212 (22) 864608 Fax: +212 (22) 864579 E-mail: scomedica1@menara.ma

NETHERLANDS

Antec Leyden B.V. Industrieweg 12 2382 NV Zoeterwoude Phone: +31 (71) 5813333 Fax: +31 (71) 5813334 E-mail: mailbox@myantec.com Site: www.myantec.com

NEW ZEALAND Shimadzu Scientific Instruments (Oceania) Pty. Ltd. Unit A, 13-15 Collard Place Henderson Auckland New Zealand 1230 Phone: +64 (9) 8367750 Fax: +64 (9) 8367757 E-mail: sales@shimadzu.co.nz Site: www.shimadzu.com.au

NORWAY Bergman AS Slynga 2 N-2005 Raelingen Phone: +47 (63) 835 600

Phone: +47 (63) 835 600 Fax: +47 (63) 835 610 E-mail: info2@bergman.no Site: www.bergman.no

PAKISTAN

Analytical Measuring Systems (Pvt.) Ltd. AMS House Plot # 14C,Main Sehar Commercial Avenue Commercial Lane 4 Khayaban-e-Sehar D.H.A. Phase 7 Karachi Phone: +92 (21) 5345581, 5340747 Fax: +92 (21) 5345582 E-mail: amsana@cyber.net.pk Site: www.amspvtltd.com/AMS

PERU

Electromedica Peruana S.A. Analytical Division Av. Prolong J. Prado Oeste 630 Mag. Del Mar, Lima Phone: +51 (1) 460 1317 Fax: +51 (1) 460 1448 E-mail: empessaan@millicom.com.pe

POLAND

SHIM-POL A.M. Borzymowski Reszka Spolka Jawna UI. Lubomirskiego 5 05-080 Izabelin k. Warszawy Phone: +48 (22) 722 7048/49/50 Fax: +48 (22) 722 7051 E-mail: shimadzu@2a.pl Site: www.shim-pol.pl

PORTUGAL

Biocitek S.A. - Grupo Taper Portugal Departamento de Equipamentos Analiticos Est. da Barrosa, Elospark 3 2725-193 Mem-Martins, Sintra Phone: +351 (21) 922 7200 Fax: +351 (21) 922 8800 E-mail: geral@grupotaper.pt

ROMANIA

S.C. VIOLA total S.R.L.Str. Telescopului, Nr. 13A014368 Sector 1 Bucharest Phone: +40 (21) 233 2339 Fax: +40 (21) 233 2340 E-mailoffice@viola.ro Site: www.viola.ro RUSSIA ANALIT Co. Ltd. Bolshoi Prospect V.O. Building 31, Office 108 199004 St.Petersburg Phone: +7 (812) 325 5502 Fax: +7 (812) 320 6917 E-mail: info@analit-spb.ru Site: www.analit-spb.ru

SAUDI ARABIA

K.I. Abdulkadir & Partners Co. Ltd. P.O. Box 9547 Jeddah 21423 Saudi Arabia Phone: +966(2)6405846 Fax: +966(2)6404710 E-mail: info@kiaksa.com Site: www.kiaksa.com

SINGAPORE

Research Instruments PTE Ltd 26 Ayer Rajah Crescent,#03-10 Singapore 139944 Phone:+65 6775 7284 Fax: +65 6775 9228 E-mail: info@ri.com.sg Site: www.ri.com.sg

SLOVAKIA

Shimadzu Slovakia UI. Dr. V. Clementisa 10 82102 Bratislava Slovakia Phone: +421 (2) 48200081-4 Fax: +421 (2) 48200085 E-mail: mlynar@shimadzu.sk Site: www.shimadzu.sk

SPAIN

Ingenieria Analitica s.I. Avda.de Cerdanyola, 73 Apartado 282 08190 Sant Cugat Del Vallès Barcelona Phone: +34 (93) 590 2850 Fax: +34 (93) 675 0516 E-mail: inf@ingenieria-analitica.com Site: www.ingenieria-analitica.com

SWEDEN

Crelab Instruments AB Kalvhagen 20 SE-42750 Billdal Phone: +46 (31) 748 9626 Fax: +46 (31) 748 9426 E-mail: info@crelab.se Site: www.crelab.se

SYRIA

NM-ANALYSIS Contact person: Mr. Hussam Nabhani Damascus Mobile Phone: + 963 944396912 Fax: + 963 (11) 44691167 E-mail: nbh0@aloola.sy

TAIWAN

Anatech Co., Ltd. 2F, No. 245, Nung An St. Taipei 104 Phone: +886 (2) 2500 6520 Fax: +886 (2) 2502 8195 E-mail: anatech@ms6.hinet.net

THAILAND

Sithiporn Ass. Co., Ltd 451 Sirinthorn Rd. Bangbumru, Bangplud Bangkok 10700 Phone: +66 (2) 8819244 Fax: +66 (2) 433 1679 Site: www.sithiporn.co.th

TUNISIA, ALGERIA

Science & Technology (Satco) 54, Av. Tahar Ben Achour 1082 Mutuelleville Tunis Phone: +216 (1) 794 312 / 788 690 Fax: +216 (1) 792 354 E-mail: satco@planet.tn

TURKEY

Dolunay Teknik Cilhazlar Ltd. Sti. Ornek Tepe Cad No. 165/1 34445 Sutluce Istanbul Phone: +90 (212) 210 5435 Fax: +90 (212) 210 5380 E-mail: info@dolunay.com Site: www.dolunay.com

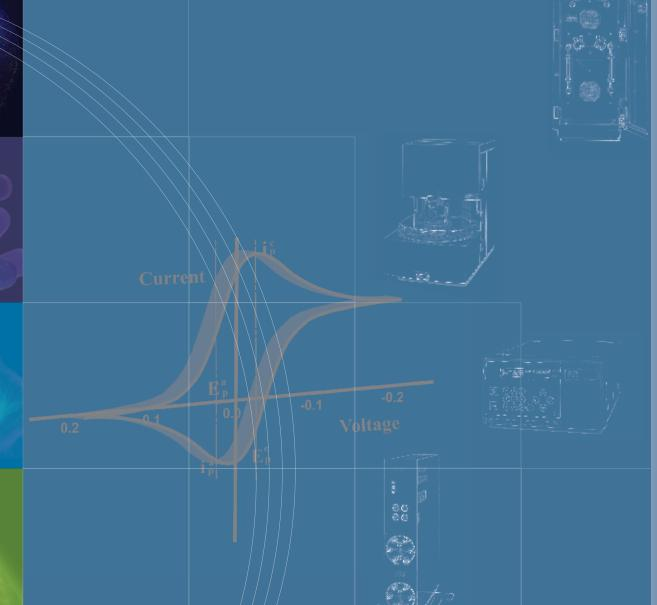
U.A.E., QATAR, YEMEN,

KUWAIT, BAHRAIN EMPHOR FZCO PO. Box 61232 Jebel Ali Free Zone Dubai Phone: +971 (4) 8830233 Fax: +971 (4) 8830133 E-mail: emphorfzco@emphor.biz Site: www.emphor.biz

USA

Antec (USA) PO. Box 111418 Palm Bay, FL 32911 USA Toll free (888) 572 0012 Phone: (321) 473-4202 Fax: (321) 821-1938 E-mail: info.usa@myantec.com Site: www.myantec.com

A n t e c ®



Antec (Leyden) B.V. Industrieweg 12 2382 NV Zoeterwoude The Netherlands Tel. +31 (0)71 581 33 33 Fax +31 (0)71 581 33 34 info@myantec.com www.myantec.com Antec (USA) P.O. Box 111418 Palm Bay, FL 32911 USA Toll free (888) 572 0012 Phone (321) 473-4202 Fax (321) 821-1938 info.usa@myantec.com www.myantec.com

Distributor

www.myantec.com